

Application Engineering Team

E SERIES ENTERTAINMENT SYSTEM

# **Table of Contents**

OVERVIEW	01
SYSTEM ELEMENTS	02
COMPLEMENTARY PRODUCTS	05
SYSTEM ACCESSORIES	07
APPLICATION EXAMPLES	10
CONNECTION DIAGRAMS	14
SERIES SPECIFICATIONS	

GSC'S E SERIES ENTERTAINMENT SYSTEMS ARE DESIGNED FOR SOUND REINFORCEMENT IN LIVE PERFORMANCE, DANCE MUSIC AND KARAOKE APPLICATIONS. A TOTAL SYSTEM CONSISTS OF HIGH-PERFORMANCE, COST-EFFECTIVE LOUDSPEAKERS AS WELL AS POWER AMPLIFIERS AND DIGITAL MIXERS WITH OPTIMIZED SIGNAL PROCESSING PRESETS FOR THE LOUDSPEAKERS. WHILE E SERIES LOUDSPEAKERS DELIVER EXCELLENT PERFORMANCE WITH ANY HIGH-GUALITY PROFESSIONAL POWER AMPLIFIER, THE REAL MAGIC HAPPENS WHEN THEY ARE PAIRED WITH THE FINELY TUNED DIGITAL SIGNAL PROCESSING (DSP) FOUND IN QSC'S PLD AND GXD SERIES AMPLIFIER AND IN TOUCHMIX" DIGITAL MIXERS. THE SETTINGS QSC HAS DEVELOPED FOR THESE THREE PLATFORMS ALLOW FOR PERFORMANCE THAT RIVALS TODAY'S POWERED LOUDSPEAKERS. THESE SETTINGS SUPPORT A VARIETY OF APPLICATIONS INCLUDING LIVE SOUND REINFORCEMENT (WITH AND WITHOUT SUBWOOFERS), STAGE MONITORING, DANCE MUSIC AND KARAOKE. THIS IS THE E SERIES ENTERTAINMENT SYSTEM.

# SYSTEM ELEMENTS

#### E110

The E110 is a compact 8  $\Omega$  two-way loudspeaker with a 10-inch, die cast frame woofer with a 2.5-inch voice coil housed in a multi-purpose enclosure that's at home in stage monitor or main PA deployment. It incorporates QSC's Directivity Matched Transition<sup>TM</sup> (DMT) design with a wide 85° coverage. When used as a stage monitor, the E110 angles up at a 55° angle, allowing it to be placed near the performer when used on a crowded stage.

- High output, professional quality sound with 300-watt continuous power rating
- E Series Entertainment System Advanced digital signal processing tunings and options using QSC GXD or PLD Series amplifiers or TouchMix<sup>™</sup> digital mixers
- Rugged tour-grade textured paint
- Foam-lined perforated steel grille
- Suitable as both a main PA and a stage monitor
- U-style yoke and M8 rigging kit available for permanent installation
- Dual-angle pole socket



Horizontal for monitor wedge use or vertical for mains





#### E112

The E112 is a trapezoidal  $8\Omega$  two-way loudspeaker using a 12-inch die cast aluminum woofer with a 3-inch voice coil. The 15 mm, 11-ply enclosure provides enough volume to deliver solid low-frequency extension down to 65 Hz, making it an excellent choice for applications in which space or budget preclude the use of a subwoofer. The DMT coverage angle of 85° is ideal for most medium and medium-long throw applications.

- High output, professional quality sound with a 400-watt continuous power rating
- E Series Entertainment System Advanced digital signal processing tunings and options using QSC GXD or PLD Series amplifiers or TouchMix<sup>™</sup> digital mixers
- Rugged tour-grade textured paint
- Foam-lined perforated steel grille
- U-style yoke and M10 rigging kit available for permanent installation
- Dual-angle pole socket
- Durable metal handles

#### E115

The E115 is a trapezoidal  $8\Omega$  two-way loudspeaker using a 15-inch, 500-watt, die cast aluminum frame woofer with a 3.5-inch voice coil. It is intended for use when high power and authoritative low end are needed from a full-range loudspeaker. A 2.8" compression driver attached to the 75° DMT waveguide assures that even distant listeners will be well covered.

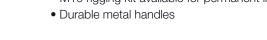
- High output, professional quality sound with 400-watt continuous power rating
- E Series Entertainment System Advanced digital signal processing tunings and options using QSC GXD or PLD Series amplifiers or TouchMix<sup>™</sup> digital mixers
- Rugged tour-grade textured paint
- Foam-lined perforated steel grille
- U-style yoke and M10 rigging kit available for permanent installation
- Dual-angle pole socket
- Durable metal handles



#### E215

The E215 is a trapezoidal  $4\Omega$  high-performance two-way loudspeaker system featuring dual 15-inch 500-watt die-cast aluminum frame woofers, each with a 3.5-inch voice coil. It uses a frequency-shading topology across both woofers to maximize low-frequency output while minimizing interference with the HF driver through the crossover transition. Use it when you need hgh power and extended low end from a single full-range loudspeaker. A 2.8" compression driver attached to the 75° DMT waveguide assures that even distant listeners will be well covered.

- High output, professional quality sound with 1000-watt continuous power rating
- E Series Entertainment System—Advanced digital signal processing tunings and options using QSC GXD or PLD amplifiers or TouchMix<sup>™</sup> digital mixers
- Rugged tour-grade textured paint
- Foam-lined perforated steel grille
- Dual parallel NL4 connectors
- M10 rigging kit available for permanent installation





#### E118sw


The E118sw is a  $4\Omega$  high-performance direct radiating subwoofer with a single 800-watt 18-inch aluminum frame woofer. It's designed to produce crushing low end for live performance with kick drum and bass in the PA or for high-level, high-energy dance music. A threaded M20 pole socket is provided for sub/satellite use with any of the E Series two-way models. For portable applications, it includes attachment points for four optional casters. The subwoofer's 4-ohm impedance means that a single subwoofer may be optimally powered by a less expensive amplifier.

- High output, professional quality sound with 800-watt continuous power rating
- E Series Entertainment System—Advanced digital signal processing tunings and options using QSC GXD or PLD amplifiers or TouchMix<sup>™</sup> digital mixers
- Rugged tour-grade textured paint
- Foam-lined perforated steel grille
- Dual parallel NL4 connectors
- Durable metal handles
- Includes threaded speaker pole

#### E218sw

The E218sw is a 4 $\Omega$  high-performance direct radiating dual subwoofer with a two 800-watt 18-inch aluminum frame woofers. It's designed to produce crushing low end for live performance with kick drum and bass in the PA or for high-level, high-energy dance music. For portable applications, it includes attachment points for four optional casters. The subwoofer's 4-ohm impedance means that a single subwoofer may be optimally powered by a a wide selection of amplifiers.

- High output, professional quality sound with 1600-watt continuous power rating
- E Series Entertainment System—Advanced digital signal processing tunings and options using QSC GXD or PLD amplifiers or TouchMix<sup>™</sup> digital mixers
- Rugged tour-grade textured paint
- Foam-lined perforated steel grille
- Dual parallel NL4 connectors
- Durable metal handles



# COMPLEMENTARY PRODUCTS



#### **GXD Series Amplifiers**

The GXD Series features two 2-channel models with built-in E Series processing settings available. Older GXD amplifiers can be made current by updating their firmware through the USB port on the rear panel. The GXD Series amplifiers are ideal for applications that use only a stereo pair of loudspeakers, with no subwoofers.



### TouchMix<sup>™</sup> Compact Digital Mixers

Processing presets for optimizing E Series performance are also available in QSC TouchMix<sup>™</sup> digital mixers. Even older TouchMix<sup>™</sup> mixers can be made current by updating their firmware.



## **PLD Series Amplifiers**

With a range of 4-channel models, the PLD Series are the go-to amplifiers for systems that include subwoofers or multiple channels of loudspeakers and stage monitors.

### **Choosing an Amplifier**

At QSC, choosing an amplifier capable of delivering 2× the loudspeaker's continuous power rating is generally recommended. However, for applications in which the system is used at more moderate levels, an amplifier with less power can be perfectly acceptable. And for systems where lots of dynamic headroom is desired an amplifier with more power may be used but caution must be taken not to overpower the drivers.

Amplifier	8Ω Power	4Ω Power	<b>Ε110</b> 300 W / 8Ω	<b>Ε112</b> 400 W / 8Ω	<b>Ε115</b> 500 W / 8Ω	<b>Ε215</b> 1000 W / 4Ω	<b>E118sw</b> 800 W / 8Ω	<b>E218sw</b> 1600 W / 4Ω
GXD4	400 W	800 W	*	*	*	*	*	*
GXD8	800 W	1200 W	**	**	**	*	**	*
PLD4.2 (4 channels)	500 W	700 W	**	*	*	*	*	*
PLD4.3 (4 channels)	900 W	1400 W	***	**	**	*	**	*
PLD4.5 (4 channels)	1200 W	2000 W	-	-	***	**	***	*

\* An adequate, economical choice for moderate level uses.

**\*\*** Good balance of cost and performance.

\*\*\* Best for wide dynamic range and high levels, but may be slightly more power than needed.

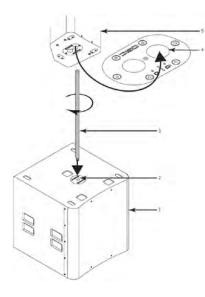
Not recommended.

# SYSTEM ACCESSORIES



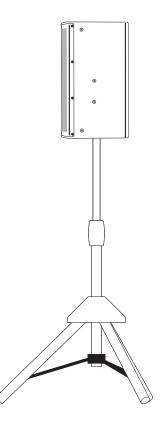
#### **Dual-Angle Pole Socket**

A loudspeaker on a stand is a common application for portable and temporary sound systems. All too often though, the loudspeaker axis points over the heads of the audience and puts acoustic energy on the back wall something that can compromise sound quality. To solve this problem, the E110, E112, and E115 have dual pole sockets that allow the loudspeaker cabinet to sit upright on a stand or tilt downward at a 10-degree angle to better cover an audience.



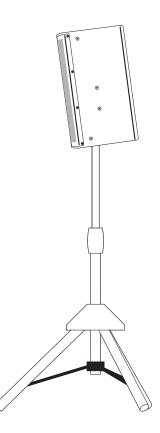
#### **Threaded Pole**

The 24-inch (610 mm) 35 mm diameter pole provided with the E118sw subwoofer threads into the M20 insert on the top of the subwoofer. The pole can support a single E110, E112, or E115 loudspeaker in either the straight or tilt-down position.



#### **Dual-angle pole socket**: 0° top; 10° bottom.

The E110, E112 and E115 all have a dual-angle pole socket.



#### M8 and M10 Eyebolt Kits

The E110 loudspeaker has M8 threaded attachment points for suspending or flying, while the E112, E115, and E215 models have M10 points.

QSC offers two eyebolt kits:

• M8 Kit-A-Six M8 × 1.50 × 35–38 mm forged steel shoulder eyebolts

• M10 Kit-W-Three M10 × 1.50 × 35-38 mm forged steel shoulder eyebolts with washers

Shackles, cables, etc. are not included. Consult a licensed rigger or structural engineer for designing flown loudspeaker systems.









#### Yoke Mount

QSC offers a yoke mount for the E110, E112, and E115 which enables the loudspeaker to be attached to a ceiling, wall or other structural surface.

The model numbers are:

- E110 Yoke
- E112 Yoke
- E115 Yoke

#### Subwoofer Caster Kit

For easier transport of the E118sw or E218sw subwoofer, a kit of four 4-inch casters is available; ask for *Caster Kit-L*. The casters mount to the t-nuts that are factory installed on the rear of the subwoofer.

#### Accessory Covers

Custom-fit padded covers protect your investment and keep your E Series loudspeakers looking new.

The model numbers are:

- E110 Cover
- E112 Cover
- E115 Cover
- E118 Cover

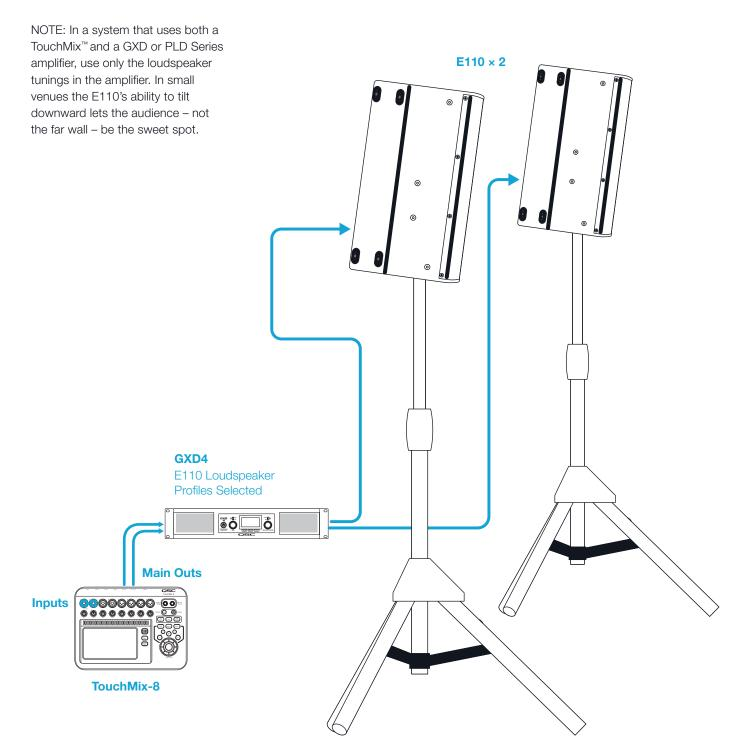
Please note that the E118 Cover is designed for use with E118sw subwoofers that have the optional Caster Kit-L installed.

# APPLICATION EXAMPLES

REAL-WORLD APPLICATIONS FOR PROS

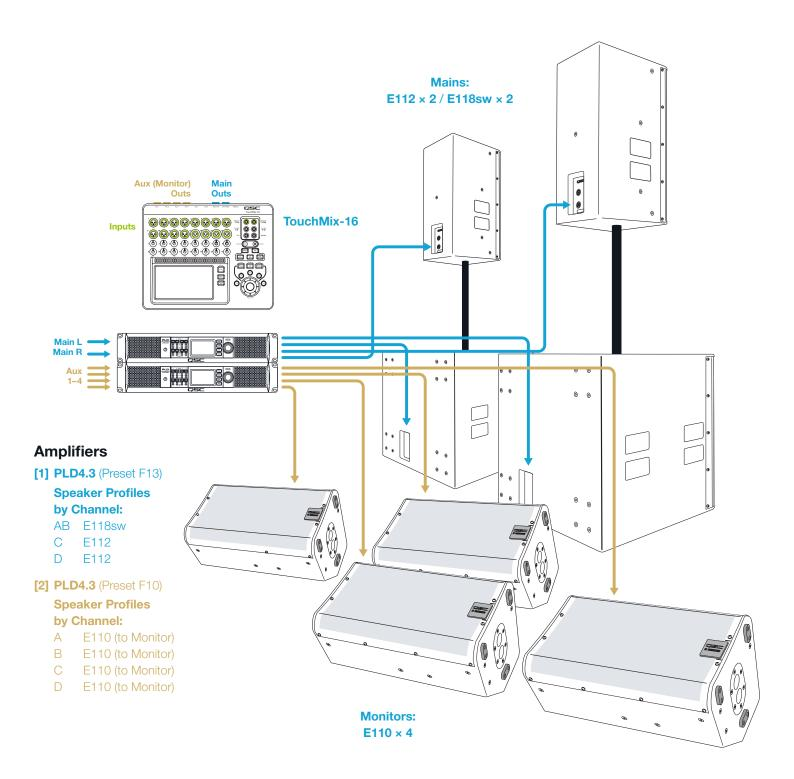
### Small System for Live Performance

This small two-loudspeaker system is suitable for supporting a solo performer or a duo, or even a combo that is small enough to not require monitors, in a small club, coffeehouse, or similar-sized venue. It consists of two E110 loudspeakers on stands with power provided by a QSC GXD4 amplifier. A QSC TouchMix-8 digital mixer handles mixing and effects processing. Selecting the E110 loudspeaker profiles in the GXD4 amplifier provides optimal voicing and protection for the loudspeakers.



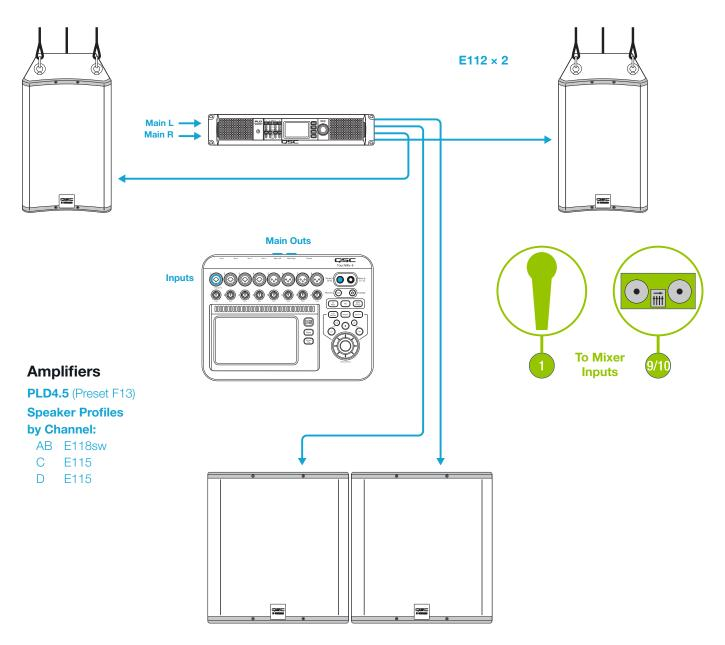
#### Live System for Full Band

This system employs two E118sw subwoofers with two E112 loudspeakers on top to be the mains. Four E110 boxes serve as wedge monitors. The monitors and the mains are powered by QSC PLD4.3 power amps. One of the amps handles the four individual monitor mixes, and the other drives the two subwoofers on paralleled channels A and B and the left and right main program on channels C and D, respectively.



#### Dance Club Rig

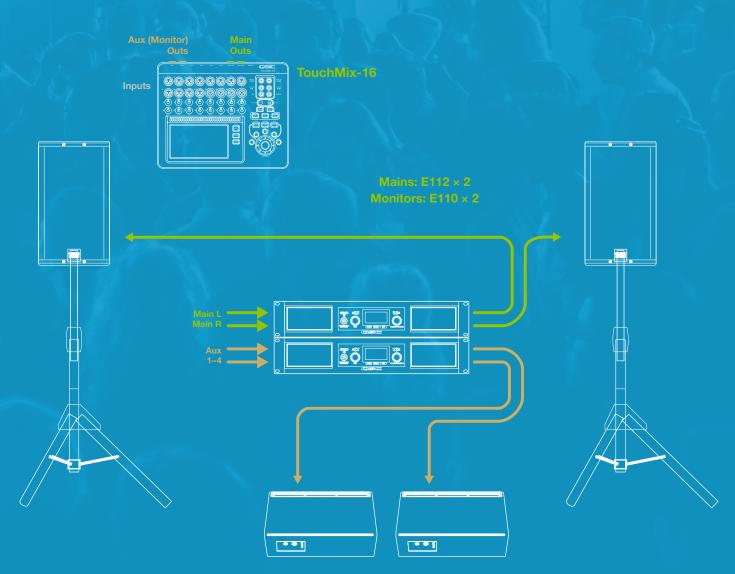
The system covers the dance floor with two flown E115 loudspeakers and two E18sw subwoofers on the floor. A PLD4.5 amplifier using the F13 preset and the E115 and E118sw profiles selected power the system. The DJ's mixer and mic feed a QSC TouchMix-8 digital mixer which provides the Main Right and Main Left signals to the power amplifier.



E118sw × 2

#### Medium-Sized Live Performance System

Small band/combo gigs are a snap with two E112 boxes on stands and two E110s used as wedges. They're powered by a GXD8 amplifier on the mains and a GXD4 on the monitors, with the respective E112 and E110 profiles dialed in.



## **Amplifiers**

[1] GXD8

# Speaker Profiles by Channel:

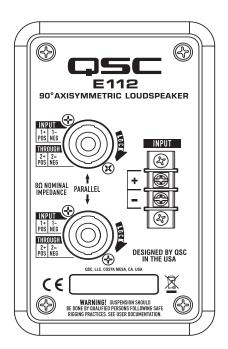
A E112 D E119

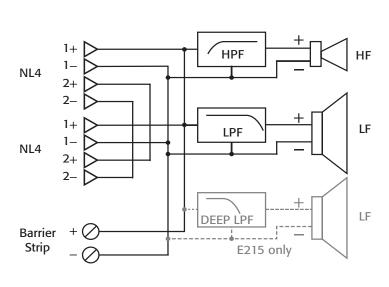
## [2] GXD4 (Preset F10) Speaker Profiles by Channel:

- A E110 (to Monitor)
- B E110 (to Monitor)

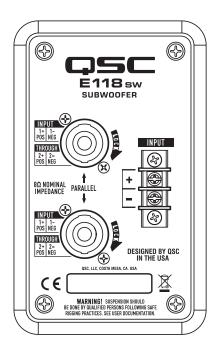
# CONNECTION DIAGRAMS

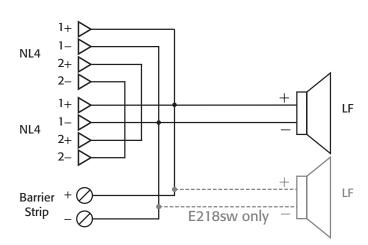
E110, E112, E115, AND E215 INPUT PANEL

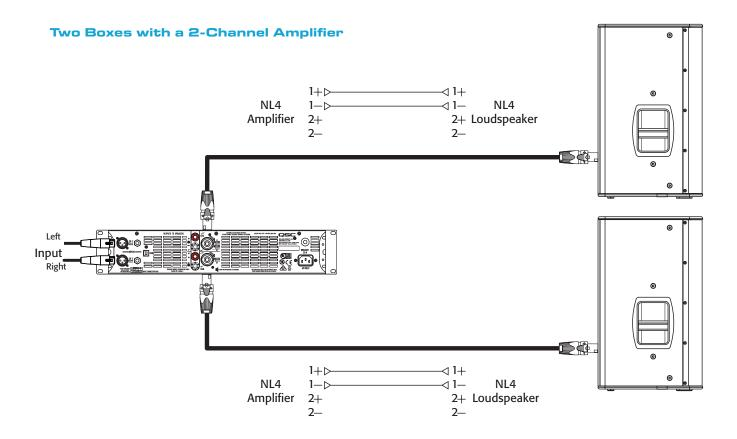




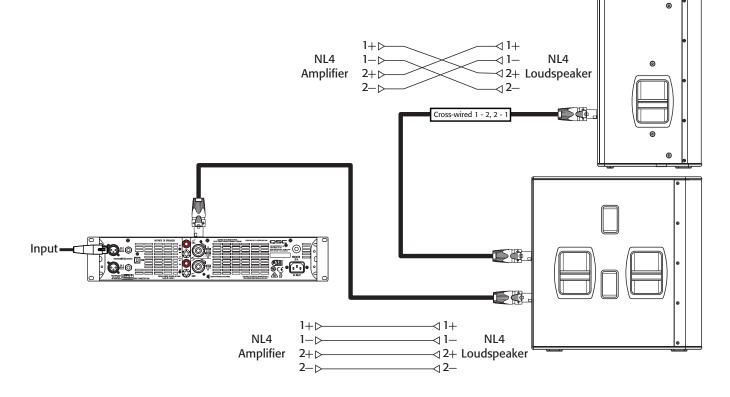
#### E118SW AND E218SW INPUT PANEL





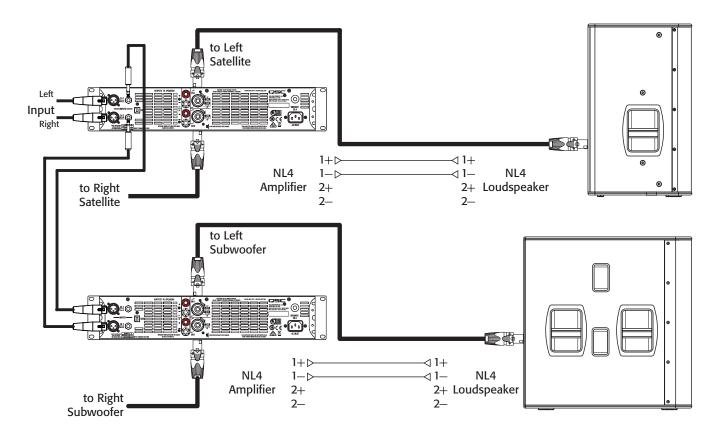


Top and Sub on a 2-Channel Amplifier

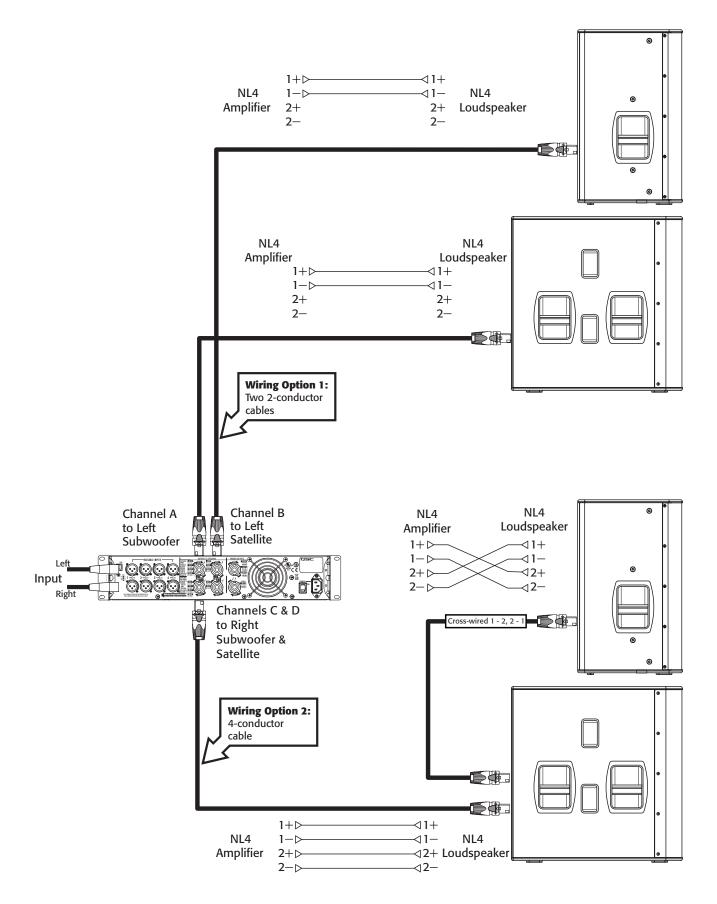


#### Top and Sub on a 2-Channel Amplifier, Using a 4-Conductor Cable 0 1+⊳ ⊲ 1+ NL4 NL4 1–⊳ ⊲1– Amplifier $\triangleleft$ 2+ Loudspeaker 2+⊳ ⊲2– 2–⊳ Cross-wired 1 - 2, 2 - 1 0 **10**=0 = Input -C 1+⊳-⊲1+ NL4 -⊲1-NL4 1–⊳ Amplifier 2+⊳ → 2+ Loudspeaker 2-⊳ -⊲2–

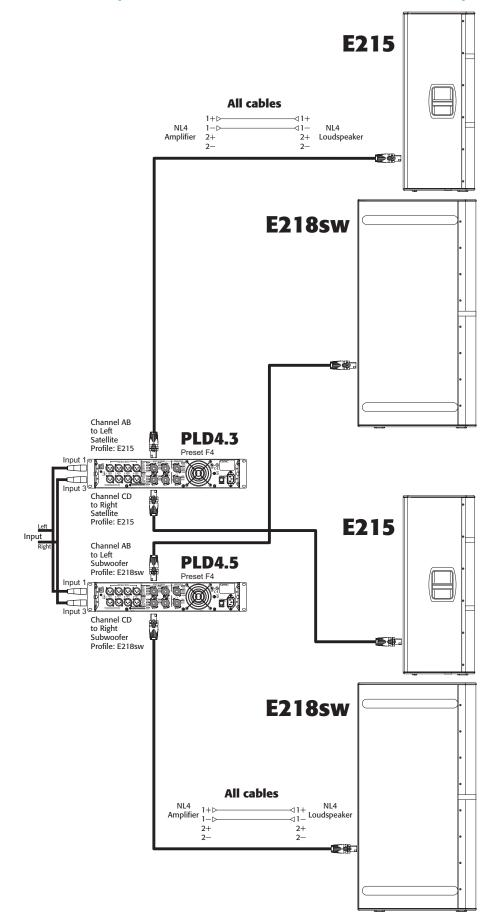
### Stereo Tops and Subs on two 2-Channel Amplifiers



#### E SERIES APPLICATION GUIDE / SYSTEM ELEMENTS



Stereo E215 Tops and E218sw Subs on two PLD Series Amplifiers



# SERIES SPECIFICATIONS

	E110	E112	E115	E215
Frequency response (+0 / -6 dB)	68 Hz–20 kHz	64 Hz–20 kHz	55 Hz–20 kHz	49 Hz–20 kHz
Frequency response with QSC Intrinsic Correction™ (+0 / -6 dB)	60 Hz–20 kHz	52 Hz–20 kHz	47 Hz–20 kHz	42 Hz–20 kHz
Low frequency response (-10 dB)	50 Hz	50 Hz	43 Hz	39 Hz
Low frequency response with QSC Intrinsic Correction™ (-10 dB)	54 Hz	46 Hz	42 Hz	39 Hz
Rated noise power / voltage	300 W / 49 V rms	400 W / 57 V rms	500 W / 63 V rms	1000 W / 63 V rms
Impedance	8Ω	8Ω	8Ω	4Ω
Crossover	Passive 1.8 kHz	Passive 1.8 kHz	Passive 1.55 kHz	Passive 1.8 kHz
Sensitivity @ 1 m	95 dB (2.83 V rms)	96 dB (2.83 V rms)	97 dB (2.83 V rms)	98 dB (2 V rms)
Coverage	85° conical, DMT	85° conical, DMT	75° conical, DMT	75° conical
Peak SPL @ 1 m	126 dB	128 dB	130 dB	134 dB
LF driver	254 mm (10 in) with 65 mm (2.5 in) voice coil	305 mm (12 in) with 76 mm (3 in) voice coil	381 mm (15 in) with 89 mm (3.5 in) voice coil	Two 381 mm (15 in) with 89 mm (3.5 in) voice coil
HF driver	Compression driver with 1 in	Compression driver with 1 in exit, 45 mm (1.75 in) voice coil	Compression driver with 1.5 in exit, 71 mm (2.8 in) voice coil	Compression driver with 1.5 in exit, 71 mm (2.8 in) voice coil
Input connectors	Barrier strip, two NL4	Barrier strip, two NL4	Barrier strip, two NL4	Barrier strip, two NL4
Enclosure	Multi-angle plywood with black texture paint finish. One top mount handle. Perforated powder coated steel grille with foam lining.	Trapezoidal plywood with black texture paint finish. Two side mount handle. Perforated powder coated steel grille with foam lining.	Trapezoidal plywood with black texture paint finish. Two side mount handle. Perforated powder coated steel grille with foam lining.	Trapezoidal plywood with black texture paint finish. Two side mount handle. Perforated powder coated steel grille with foam lining.
Mounting/suspension	Nine M8 suspension points. Dual-angle 35 mm pole socket.	Thirteen M10 suspension points. Dual-angle 35 mm pole socket.	Nine M10 suspension points. Dual-angle 35 mm pole socket.	Nine M10 suspension points.
Net weight	44 lb / 20 kg	51 lb / 23 kg	68 lb / 31 kg	108 lb / 49.1 kg
Shipping weight	50 lb / 23 kg	57.5 lb / 26 kg	75 lb / 34 kg	115 lb / 52.2 kg
Dimensions ( $W \times H \times D$ )	$13 \times 22 \times 13$ in 329 × 560 × 330 mm	14.2 × 24.2 × 14.6 in 360 × 616 × 371 mm	16.5 × 28.2 × 17.5 in 420 × 716 × 445 mm	16.5 × 44.3 × 18.3 in 420 × 1125 × 464 mm

	E118sw	E218sw
Frequency response (+0 / -6 dB)	37–230 Hz	37–230 Hz
Frequency response with QSC Intrinsic Correction™	38–130 Hz	35–230 Hz
(+0 / -6 dB)		
Low frequency response (-10 dB)	32 Hz	30 Hz
Rated noise power / voltage	800 W / 57 V rms	1600 W / 80 V rms
Impedance	4Ω	4Ω
Crossover	Recommend 80–120 Hz low-pass	Recommend 80–120 Hz low-pass
Sensitivity @ 1 m	98 dB (2 V rms)	101 dB (2 V rms)
Peak SPL @ 1 m	133 dB	136 dB
LF driver	457 mm (18 in) with 102 mm (4 in) voice coil	Two 457 mm (18 in) with 102 mm (4 in) voice coil
Input connectors	Barrier strip, two NL4	Barrier strip, two NL4
Enclosure	Rectangular plywood with black texture paint finish.	Rectangular plywood with black texture paint finish.
	Four side mount handles.	Four side mount handles.
	Rear panel attachment points for optional	Rear panel attachment points for optional
	4-inch casters.	4-inch casters.
	Perforated powder coated steel grille with	Perforated powder coated steel grille with
	foam lining.	foam lining.
Mounting/suspension	M20 threaded pole mount socket	N/A
	24-inch (610 mm) pole included	
Net weight	95 lb / 43 kg	168 lb / 76.4 kg
		100 lb / 00 lm
Shipping weight	106 lb / 48 kg	183 lb / 83 kg
Shipping weight Dimensions (W × H × D)	106 lb / 48 kg 23.2 × 24.2 × 23.8 in	183  ID / 83  Kg $46.5 \times 24.3 \times 25.2 \text{ in}$
	÷	5

